

Fund update

For the quarter ended 31 March 2020

- Hunter Investment Funds
- Hunter Global Fixed Interest Fund

This fund update was first made publicly available on: 28 April 2020

What is the purpose of this update?

This document tells you how the Hunter Global Fixed Interest Fund has performed and what fees were charged. The document will help you to compare the fund with other funds. Implemented Investment Solutions Limited prepared this update in accordance with the Financial Markets Conduct Act 2013. This information is not audited and may be updated.

Description of this fund

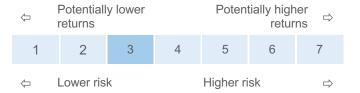
Objective: to provide a total return, before costs and tax, 1% higher than the Bloomberg Barclays Global Aggregate Index – 100% New Zealand dollar hedged over the long term.

Strategy: The fund invests in a diversified portfolio of actively managed fixed interest securities, cash and derivatives. The predominant investment is in securities issued by governments, supranationals, local authorities, and corporates. The fund may also invest in emerging market debt, asset backed securities, mortgage backed securities, structured notes, bank loans, high yield securities, mortgage derivatives, preferred securities, unrated securities, cash and cash equivalents, and derivative instruments, including currency hedging instruments. The fund targets being fully hedged to New Zealand dollars.

| Total value of the fund | \$NZ 769,263,685 |
|---------------------------|------------------|
| The date the fund started | 15 March 2017 |

What are the risks of investing?

Risk indicator for the Hunter Global Fixed Interest Fund¹.



The risk indicator is rated from 1 (low) to 7 (high). The rating reflects how much the value of the fund's assets goes up and down. A higher risk generally means higher potential returns over time, but more ups and downs along the way.

To help you clarify your own attitude to risk, you can seek financial advice or work out your risk profile at www.sorted.org.nz.

Dact year

Note that even the lowest category does not mean a risk-free investment, and there are other risks that are not captured by this rating.

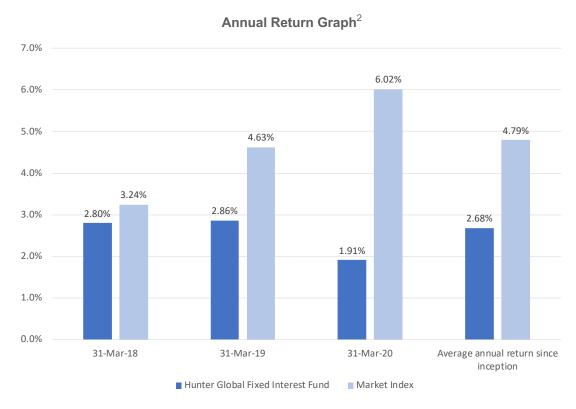
This risk indicator is not a guarantee of a fund's future performance. The risk indicator is based on the returns data for 5 years to 31 March 2020. While risk indicators are usually relatively stable, they do shift from time to time. The risk indicator will continue to be updated in future fund updates.

See the product disclosure statement (PDS) for more information about the risks associated with investing in this fund.

How has the fund performed?

| | Past year |
|--|-----------|
| Annual return (after deductions for charges and tax) | 1.91% |
| Annual return (after deductions for charges but before tax) | 2.63% |
| Market index annual return (reflects no deduction for charges and tax) | 6.02% |
| | |

The market index return is the Bloomberg Barclays Global Aggregate Index 100% New Zealand dollar hedged. This has been the market index since the inception of the fund. Additional information about the market index is available on the offer register at www.companiesoffice.govt.nz/disclose.



This shows the return after fund charges and tax for each year ending 31 March since the fund started. The last bar shows the average annual return since the fund started, up to 31 March 2020.

Important: This does not tell you how the fund will perform in the future.

Returns in this update are after tax at the highest prescribed investor rate (PIR) of tax for an individual New Zealand resident. Your tax may be lower.

What fees are investors charged?

Investors in the Hunter Global Fixed Interest Fund are charged fund charges. In the year to 31 March 2019 these were:

% of net asset value

| Total fund charges (including GST) | 0.62% |
|---|-------|
| Which are made up of: | |
| Total manager and administration charges (including GST) | 0.62% |
| Including: | |
| Manager's basic fee (including GST) | 0.62% |
| Other management and administration charges (including GST) | 0.00% |

The 'manager's basic fee has been estimated. See Note ³ at the end of this fund update for more information about this estimate.

Investors may also be charged individual action fees for specific actions or decisions (for example, for withdrawing from or switching funds). See the PDS for the Hunter Investment Funds on the offer register at www.companiesoffice.govt.nz/disclose for more information about those fees.

Example of how this applies to an investor

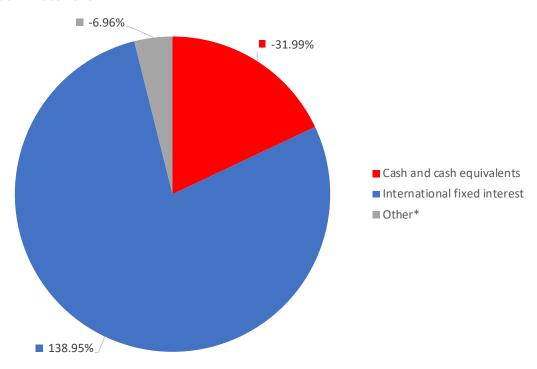
Small differences in fees and charges can have a big impact on your investment over the long term.

Anthony had \$10,000 in the fund at the start of the year and did not make any further contributions. At the end of the year, Anthony received a return after fund charges were deducted of \$263 (that is 2.63% of his initial \$10,000). This gives Anthony a total return after tax of \$191 for the year.

What does the fund invest in?

This shows the types of assets that the fund invests in.

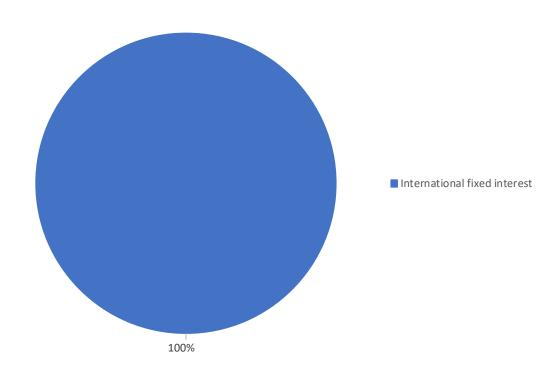
Actual investment mix+



⁺ Note the Cash and cash equivalents figure is negative

Foreign currency exposure was 99.7% hedged to New Zealand dollars as at 31 March 2020.

Target investment mix



^{*} Other is forward currency contracts.

Top 10 investments

| | Name | % of Fund net assets | Туре | Country | Credit rating (if applicable) |
|----|---|----------------------|---------------------------------|---------|-------------------------------|
| 1 | FNMA 150539 3.50 TBA | 16.34% | International Fixed Interest | US | AAA |
| 2 | FEDERAL NATIONAL MORTGAGE ASSOCIATION 150642 TBA | 10.83% | International Fixed Interest | US | AAA |
| 3 | FNMA 30YR CONV LOAN 150439 TBA | 10.47% | International Fixed Interest | US | AAA |
| 4 | FEDERAL NATIONAL MORTGAGE ASSOCIATION 150643 0.0 TBA | 5.36% | International Fixed Interest | US | AAA |
| 5 | FNMA 130550 TBA | 4.86% | International Fixed Interest | US | AAA |
| 6 | QNB FINANCE LTD 120222 FRN | 2.24% | International Fixed Interest | US | AA- |
| 7 | UNITED STATES TREASURY 300425 2.875 GB | 2.22% | International Fixed Interest | US | AAA |
| 8 | NYKREDIT REALKREDIT AS 011050 1.0 CB | 2.16% | International Fixed Interest | DK | AAA |
| 9 | UNITED STATES TREASURY 150128 0.5 ILB | 2.08% | International Fixed Interest | US | AAA |
| 10 | MORGAN STANLEY USD | 1.99% | Cash and cash equivalents | US | A-1 |

The top 10 investments make up 58.55% of the net asset value of the fund.

Key personnel

This shows the directors and employees who have the most influence on the investment decisions of the fund.

| Name | Current position | Time in current position | Previous or other current position | Time in previous or other current position |
|------------------|--|--------------------------|---|--|
| Tony Hildyard | Managing Director, Hunter Investment Management | 3 years 6 months | Country Head, NZ, PIMCO Australian Pty Ltd | 7 years 5 months |
| Sachin Gupta | Executive Vice President and Global Portfolio Manager, Pacific Investment Management Co. | 16 years 3 months | Member of ABN AMRO Bank fixed income and currency derivatives group | 5 years, 9 months |
| Andrew Balls | CIO Global Fixed Income, Pacific Investment Management Co. | 6 years 4 month | Head of European Portfolio Management, Pacific Investment Management Co. | 7 years 0 months |

Further information

You can also obtain this information, the PDS for the Hunter Investment Funds, and some additional information from the offer register at www.companiesoffice.govt.nz/disclose

Notes

¹ A combination of actual fund returns and market index returns have been used to determine the risk indicator as the fund has not been operating for the required five years. The risk indicator may therefore provide a less reliable indicator of the fund's future volatility. Market index returns have been used for the period to 15 March 2017.

 $^{^2}$ The bar chart shows fund returns after deducting fees and tax. Tax is deduced at the highest Prescribed Investor Rate of 28%. However, the market index returns are shown before deducting fees and tax.

³ As the GST component of fund charges (such Supervisor and Manager fees) varies we have estimated GST using the estimated mix of underlying fund charges.